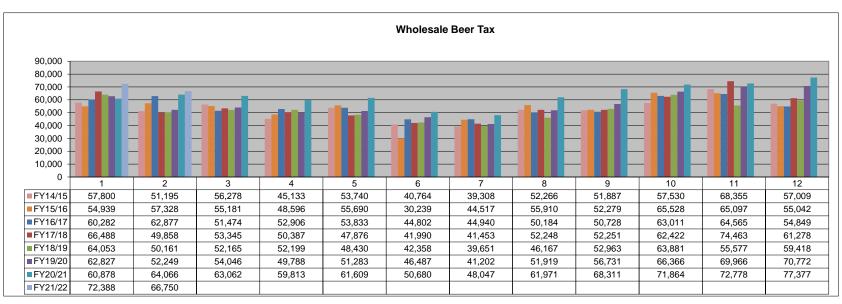
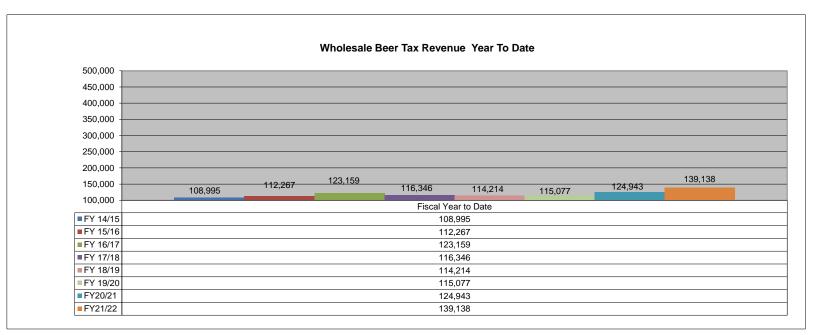
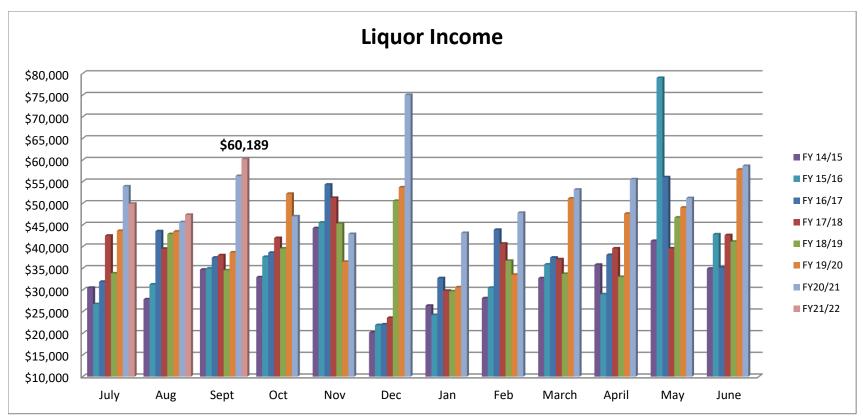


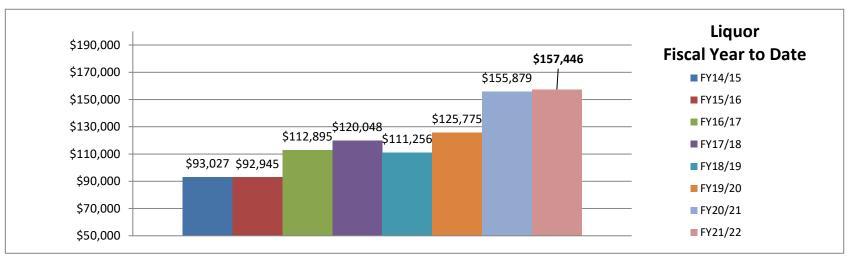
*COLLECTIONS IN THE CITY OF CROSSVILLE	1.125%	\$	1,708,351.80
State of TN Cost of Administration		\$	19,218.96
Net Collections (sent to Trustee's office)		\$	1,689,132.84
Local Option Out of State Distribution		\$	10,494.90
Trustee of Cumberland County	1%	\$	16,891.33
Net To Be Distributed		\$	1,682,736.41
CITY OF CROSSVILLE SPLIT Check to City of Crossville Check to Cumberland County Board of Education		\$ \$	841,368.21 841,368.21

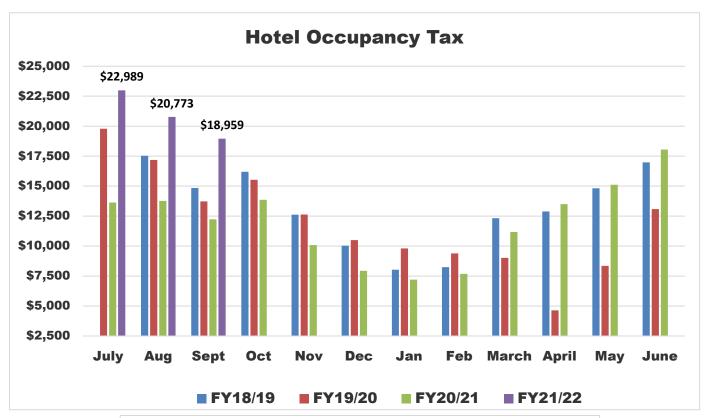
<sup>\*</sup>Totals reported in October, but actually collected in August

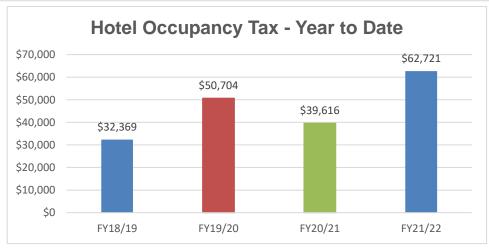












# THE CITY OF COORDINATE OF COOR

### **CROSSVILLE POLICE DEPARTMENT**

#### **STAT COMPARISONS**

**OCT 2021 TOTAL CALLS - 2,539** 

**SEPT 2,373 YEAR TO DATE - 21,044** 

#### **SPECIAL EVENTS**

FRIDAY AT CROSSROADS

**CAR SHOW** 

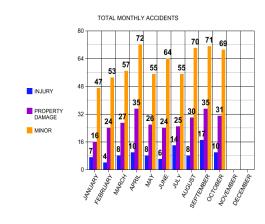
FLY IN

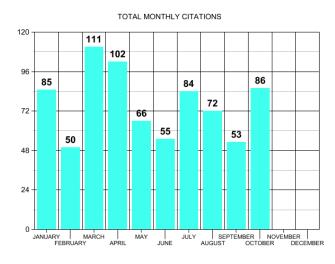
**BIG FOOT FESTIVAL** 

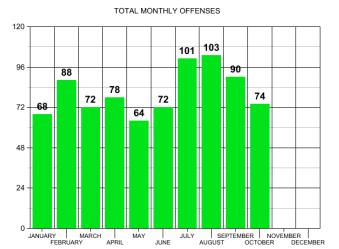
**BOO ON MAIN** 

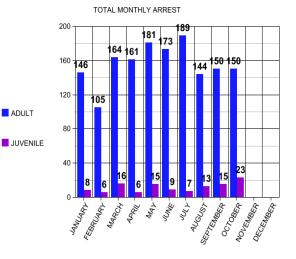
**HOMECOMING PARADE** 

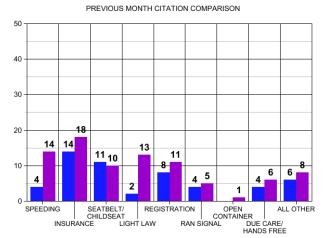
**DEA DRUG TAKE BACK** 

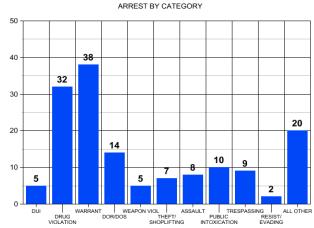


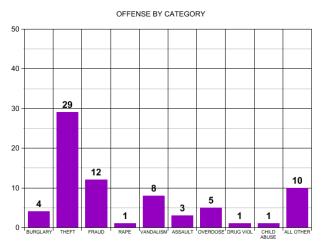












#### Monthly Stats October 2021

CITATIONS		OFFENSES		ARRESTS	
Ran Stop Sign	2	Burglary	4	Burglary	3
Speeding	13	Theft from Building	6	Theft fom Building	3
Seat belt Violation		Theft from Vehicle	6	Theft from Vehicle	1
Ran Traffic Light	3	Theft of Vehicle Parts	2	Fraud	1
Registration Violation	10	Theft All Other	6	Shoplifting	2
Light Law Violation	13	Fraud	12	Assault	3
Insurance Violation	17	Domestic Assault	1	Domestic Assault	5
Improper Use of Lane	1	Shoplifting	4	Drug Violation	18
Failure to Signal	1	Assault	1	Drug Equipment Violation	14
Illegal Turn	1	Identity Theft		Weapons Law Violation	5
Due Care	3	Lost property	2	Vehicle Theft	1
Littering	2	Death	3	Vandalism	3
Open Container	1	Rape	1	DUI	5
Following too Close	1	Assault on Officer	1	Disorderly Conduct	1
Window Tint Violation	1	Vehicle Theft	5	Resisting/Evading Arrest	2
Texting Violation	3	DUI	1	DOR/DOS/No DL	14
		Vandalism	8	Hit & Run	2
		Overdose	5	Public Intoxication	10
		Child Abuse	1	Criminal Trespass	9
		Pick Pocketing	1	Criminal Impersonation	3
		Drug Equipment	1	Intimidation	1
9		Forgery	1	Due Care	1
		Dog Bite	1	Child Neglect	1
				Reckless Endangerment	1
				Filing a False Report	2
				Poss. Of Stolen Property	1
				Warrant	38
TOTAL	82	TOTAL	74	TOTAL	150
SPEED WARNINGS	0	JUVENILE ARRESTS		TOTAL CALLS	2539
WARNINGS	3	Runaway	1	ANIMAL CONTROL CALLS	48
JUVENILE CITATIONS		Vandalism	1	ACCIDENTS	
Speeding	1	Assault	11	Fatality	0
Registration Violation	1	Drug Violation	8	With Injury	10
Insurance Violation	1	Drug Equipment	1	Without Injury	31
Littering	1	Liquor Law Violation	1	Minor	69
TOTAL	4	TOTAL	23	TOTAL	110

<sup>\*</sup> The Crossville Police Department provided traffic and crowd control for the following events in October: October 1st Friday at the Crossroads, October 2nd Fly-In, October 16th Big Foot Festival, October 22nd CCHS Homecoming Parade, October 23rd Cruise In and October 30th Boo on Main.

<sup>\*</sup> Participated in the DEA Drug Take Back.

## **Crossville Fire Dept.**

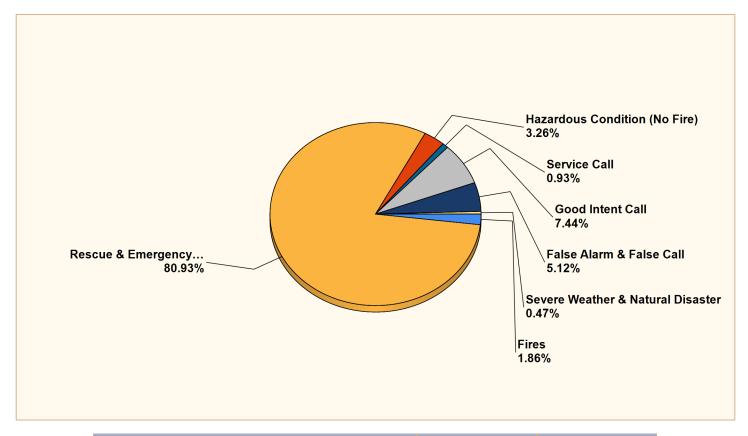
Crossville, TN

This report was generated on 11/5/2021 8:16:32 AM



#### Breakdown by Major Incident Types for Date Range

Zone(s): All Zones | Start Date: 10/01/2021 | End Date: 10/31/2021



MAJOR INCIDENT TYPE	# INCIDENTS	% of TOTAL
Fires	4	1.86%
Rescue & Emergency Medical Service	174	80.93%
Hazardous Condition (No Fire)	7	3.26%
Service Call	2	0.93%
Good Intent Call	16	7.44%
False Alarm & False Call	11	5.12%
Severe Weather & Natural Disaster	1	0.47%
TOTAL	215	100%

Issued 196 burn permits



Detailed Breakdown by Incident Type									
INCIDENT TYPE	# INCIDENTS	% of TOTAL							
111 - Building fire	2	0.93%							
131 - Passenger vehicle fire	1	0.47%							
141 - Forest, woods or wildland fire	1	0.47%							
321 - EMS call, excluding vehicle accident with injury	146	67.91%							
322 - Motor vehicle accident with injuries	18	8.37%							
323 - Motor vehicle/pedestrian accident (MV Ped)	1	0.47%							
324 - Motor vehicle accident with no injuries.	8	3.72%							
350 - Extrication, rescue, other	1	0.47%							
411 - Gasoline or other flammable liquid spill	1	0.47%							
412 - Gas leak (natural gas or LPG)	2	0.93%							
440 - Electrical wiring/equipment problem, other	2	0.93%							
443 - Breakdown of light ballast	1	0.47%							
461 - Building or structure weakened or collapsed	1	0.47%							
561 - Unauthorized burning	1	0.47%							
571 - Cover assignment, standby, moveup	1	0.47%							
611 - Dispatched & cancelled en route	12	5.58%							
650 - Steam, other gas mistaken for smoke, other	1	0.47%							
651 - Smoke scare, odor of smoke	3	1.4%							
700 - False alarm or false call, other	3	1.4%							
733 - Smoke detector activation due to malfunction	1	0.47%							
735 - Alarm system sounded due to malfunction	2	0.93%							
745 - Alarm system activation, no fire - unintentional	5	2.33%							
814 - Lightning strike (no fire)	1	0.47%							
TOTAL INCIDENTS:	215	100%							

## **Crossville Fire Dept.**

Crossville, TN

This report was generated on 11/5/2021 8:13:04 AM



#### Daily Log Items per Activity Code for Date Range with Personnel

Activity Codes: MD1- Assist Other Agencies - MD1 assisting other agencies, MD1-Advanced Treatment - MD1 Advanced Treatment/Availability, MD1-Medical Direction and QA - MD1-Medical Direction, Instruction and Quality Assurance, MD1-Other activity - MD1-other activity-description in Notes, MD1-Safety and Rehab - MD1 Safety Officer and Rehab Management and 1 more | Start Date: 10/01/2021 | End Date: 10/31/2021

#### MD1-Advanced Treatment - MD1 Advanced Treatment/Availability

START DATE	END DATE	DURATION (hh:mm)	STATION	APPARATUS	PERSONNEL	NOTES
10/29/2021 08:30:00	10/29/2021 08:46:00	0:16	ST1 - CFD Station 1		Fox, Mark A	17yo Phoenix School student lethargic from drug ingestion. Implied consent for treatment.
						Total Items: 1

## MD1-Medical Direction and QA - MD1-Medical Direction, Instruction and Quality Assurance

START DATE	END DATE	DURATION (hh:mm)	STATION	APPARATUS	PERSONNEL	NOTES
10/18/2021 16:10:00	10/18/2021 16:25:00	0:15	ST1 - CFD Station 1		Fox, Mark A	Assist with syncopal patient. Possible CVA vs. cardiac issue.
						Total Itoms: 1

Total Items: 1

#### MD1-Triage - MD1 Treatment, Triage, Disposition Determination

START DATE	END DATE	DURATION (hh:mm)	STATION	APPARATUS	PERSONNEL	NOTES
10/13/2021 18:30:00	10/13/2021 18:37:00	0:07	ST1 - CFD Station 1		Fox, Mark A	Reported unresponsive male. No apparent injury/illness. Refused EMS transport.
10/27/2021 10:37:00	10/27/2021 10:46:00	0:09	ST1 - CFD Station 1		Fox, Mark A	Vape pen batteries exploded in pants pocket. 1st, 2nd, and small 3rd degree burns right leg.
						Total Items: 2

**Grand Total Items: 4** 



#### **Water Loss Report**

	Consumption	Water loss - flushing	Water loss - leaks	Water loss-fire fig	ghting <b>T</b> o	otal Internal Use	Unaccounted-for Water	Pumped Water	LOSS %
2018									
January	88,114,500	1,978,358	1,272,890	60,000		311,248	40,696,952	132,122,700	31%
February	92,164,600	5,904	3,749,588	65,000		820,492	9,054,908	105,040,000	9%
March	80,217,300	34,375	1,929,024	145,000		108,399	29,884,501	112,210,200	27%
April	80,489,000	86,729	1,233,996	2,000	1,3	322,425	26,231,575	108,043,000	24%
May	83,464,600	681,483	429,676		1,1	111,159	33,736,841	118,312,600	29%
June	93,994,400	152,880	2,693,928		2,8	846,808	16,951,792	113,793,000	15%
July	92,933,800	461,753	1,124,995		1.5	586,748	27,013,152	121,533,700	22%
August	94,724,300	47,115	11,949,329	2,000		,998,444	23,857,600	118,581,900	20%
September	103,519,000	423,299	1,487,856	5,100		916,255	5,352,745	110,788,000	5%
October	87,432,600	541,673	2,244,551	2,600		788,824	23,625,476	113,846,900	21%
	90,719,700	58,772	2,161,156	2,000		219,928			15%
November				4.500			16,188,372	109,128,000	
December	85,827,100	141,659	2,230,374	4,500	۷,۰	376,533	26,819,267	115,022,900	15%
2019									
January	78,615,200	45,193	1,231,332		1:3	276,525	37,433,475	117,325,200	32%
February	83,850,700	120,407	3,630,186			750,593	25,387,707	112,989,000	22%
March	79,635,900	117,534	2,566,872			684,226	40,751,574	123,071,700	33%
				7 100					
April	84,372,600	240,891	2,674,092	7,100		922,083	31,045,317	118,340,000	26%
May	85,946,000	163,822	4,683,636	109,500		956,958	45,210,942	136,113,900	33%
June	96,622,200	98,995	7,626,119	30,000		755,114	17,662,086	122,039,400	14%
July	104,717,400	117,626	2,750,076	4,400	2,8	867,702	19,618,398	127,203,500	15%
August	101,985,200	263,684	4,797,924	20,100	5,0	081,708	22,690,792	129,757,700	17%
September	104,149,900	222,064	3,880,278	7,300	4,1	109,642	16,773,458	125,033,000	13%
October	107,018,600	460,042	9,481,866	4,600		946,508	10,778,662	127,743,770	8%
November	102,271,900	391,315	4,385,586	9,300		786,201	14,637,899	121,696,000	12%
December	96,686,300	5,058	2,837,604	950		843,612	25,236,088	124,766,000	20%
December	90,080,300	5,056	2,637,604	930	۷,0	643,012	25,230,066	124,700,000	2076
2020									
January	95,899,500	6,628	823,986	2,450	83	33,064	29,235,836	125,968,400	23%
February	90,749,900	551,076	604,800	-,		155,876	32,725,224	124,631,000	26%
March	84,635,300	60,841	1,827,840	300		888,981	47,772,019	134,296,300	36%
April	92,557,600	133,183	2,583,380	11,800		728,363	32,148,037	127,434,000	25%
	92,340,000	212,101	385,560	17,665		5,326	44,614,374	137,569,700	32%
May									
June	85,846,200	74,274	10,704,500	25,100		0,803,874	68,372,926	165,023,000	41%
July	115,477,600	446,221	1,120,603	6,800	,	573,624	28,362,876	145,414,100	20%
August	109,086,400	513,221	1,932,348	2,500		448,069	28,871,931	140,406,400	21%
September	100,754,500	252,799	4,889,306	2,800		144,905	27,742,595	133,642,000	21%
October	103,217,700	443,299	2,383,288			826,587	27,526,313	133,570,600	21%
November	97,787,500	341,529	4,613,397	7,200	4,9	962,666	27,857,934	130,608,100	21%
December	103,603,600	2,701,131	11,389,734	4,900	14	1,095,765	12,724,235	130,423,600	10%
2021									
January	93,463,400	22,070	7,649,781	5,800	7 6	677,651	27,692,849	128,833,900	21%
February	94,206,800	78,088	2,356,689	3,000		434,777	20,589,923	117,231,500	18%
March	94,540,400	40,343	3,181,332	50,000		434,777 271,675	27,561,625	125,373,700	22%
April	86,949,700	133,423	1,802,149	9,000		944,572	25,838,128	114,732,400	23%
•									
May	101,064,800	44,602	11,929,620	5,730		,979,952	14,773,648	127,818,400	12%
June	112,233,100	471,537	4,288,911	3,200		763,648	8,284,552	125,281,300	7%
July	107,026,900	111,999	2,235,582	15,500		363,081	13,768,719	123,158,700	11%
August	103,218,000	671,324	3,817,170	120,300	4,6	608,794	17,637,706	125,464,500	14%
September	115,996,500	119,932	3,178,193	725		24,475	1,888,425	118,609,400	2%
October	104,282,500	56,059	3,100,908	3,100	3,1	160,067	9,959,133	117,401,700	8%
November									
December									
TOTAL:									
6 mos	643,821,800	1,475,453	28,550,384	148,55	55	27,600,017	66,312,183	737,734,000	9%
12 mos	1,214,373,200	4,792,037	59,543,466	225,45	55	61,987,123	208,576,877	1,484,937,200	14%

## **Utility Maintenance**

#### Oct-21 Monthly Report

Locations	<u>:</u>	332					
Backflows	s Tested:	27					
Buokilowe	<u></u>						
Grinder Pu	umps Sold:	3					
	y Inspections:	8					
Final Insp	ections:	4					
Replacem	ent Pumps	0					
Grinder Pu	umps Repairs	32					
Meter:	Turn-Ons	25					
	Turn-Offs	31					
	Occupant Changes	70					
	Reinstates	35					
Checks	s, Replacement, Repair	16					
	Water Taps	9					
	Main Line Leaks	4					
	Service Repairs	12					
Total Wate	er Loss:	750,986.9 gals.					
Sewer Tap	os	4					
Sewer Lin	e Repairs	2					
Graves		7					
Pipe Insta	lled	186' of 3/4" copper					
		8' of 6" PVC					
		1' of 1 1/2" PVC					
		2' of 4" PVC					
		50' of 1" copper					
		106' of 2" HDPE					
		20' of 2" PVC					

#### **Monthly Summary**

Replaced approximately 15 - 3/4", 1 - 1" water meters due to meter or AMR malfunctioning

Read meters, Did service orders and customer complaints

Worked on and/or replaced malfunctioning meter ERTs - 60W's, 80WI's

Grinder pump preventative maintenance, 106 cleaned/checked

Tested 27 backflows devices

Yard & Road repairs due to leaks and line installs

Repaired hydrant at 965 Genesis Rd., additional work

Removed blow-off at 1476 Highland Ln. - not needed

Raised manhole on Livingston Rd.

Repaired service going into Centennial Park maint. building

Replaced air relief valve on sewer main at Homestead School area

Bored 1124 Hwy 70 East for water service

Installed 6" line valve due to storm sewer project by Bojangles

Assembled set up for meter pit for Buc-ee's

Fire hydrant testing & maintenance - painting, etc.

Finished bore for relocation of water main for the Dairy Queen on Genesis Rd.

Working on meter history update compairing field equipment with city account books and checking for maintenance problems.

#### Water main leaks repaired:

Wild Plum Dr. - 2" PVC

2052 Hwy 127N - 1 1/2" PVC

53 Darrell Ave. - 4" C.I.

470 Ivy Ave. - 4" PVC

#### Water service leaks or repairs:

501 Glenwood Circle

31 Canary Cir.

61 Old Stagecoach Rd.

135 Graham Rd.

66 Laurel Cir.

353 4th St.

1452 Cook Rd.

837 Industrial Blvd.

1180 West Ave.

1346 S. Old Mail Rd.

1804 S. Old Mail Rd.

234 Little John Loop

#### **Water Taps:**

93 Red Oak - Irrig.

31 Canary Dr.

675 TN Stone Rd.

2315 N. Main St.

664 Mockingbird Dr.

64 Oakmont Court

117 Old Stagecoach Rd.

533 Holly Tree Dr.

36 Crossroads Dr.

#### **Sewer Taps**

533 Holly Tree Dr.

599 Storie Ave.

584 Storie Ave.

64 Oakmont Court

#### **Sewer Line Repairs:**

53 Broadleaf Place

Sewer line in area of Homestead School

#### **Grinder pump finals**

401 Holly Tree Dr.

53 Broadleaf Place

2643 Cook Rd.

267 Cook Rd.

#### **Grave Services**

**Donald McClure** 

Joy Ruth Moss

Bill Drainas

Ike Leon Campbell

Marja McClure

Cathryn Coddington

Helen Jeannetta Toungette

#### **Next Months Forecast**

Replace AMR meters & ERTs as needed

Do water & sewer taps & graves

Repair Grinder pumps & cleanings & maint. checks

**Test Backflows** 

Hydrant testing and/or maintenance

## 2021-2022 Building Permits

					City &	City &	Land						
	County	County	City	City	County	County	Disturbance		Plan	Demo	House		
	Residential	Commercial	Residential	Commmercial	Plumbing	Mechanical	Permits	Sign	Review		Moving	<b>County Fees Paid</b>	City Fees Paid
July	19	0	7	3	24	14	0	0	0	0	1	\$17,047.00	\$10,758.00
August	38	1	13	0	46	15	9	0	1	0	0	\$42,471.00	\$8,678.50
September	23	2	12	2	34	31	4	0	0	1	0	\$29,790.00	\$14,620.00
October November December January February March April May June	30	0	4	0	35	14	3	0	0	0	0	\$31,729.00	\$4,401.50
Total	110	3	36	5	139	74	16	0	1	1	1	\$121,037.00	\$38,458.00

## Engineering Projects Report November 5, 2021

	Engineering Projects Report November 5, 2021	
Project	Current Status	Dates
TDOT 127 South Utility Relocation	We have received notice from TDOT that this project will be moving quickly. The new design only includes the Homestead triangle and the approaches to the triangle.	Bid Letting June 17, 2022
TDOT 127 North Utility Relocation Section 1	the Contractor has started installing water line.	Target Completion Date June 30, 2025
TDOT 127 North Utility Relocation Section 4 (Fentress Cumberland County Line)	All final utility plans and information have been submitted to TDOT and we are awaiting construction.	Bid Letting December 10, 2021
TDOT 127 North Utility Relocation Section 2	The Engineer has begun the preliminary design and the City has received the signed contract with TDOT.	Bid Letting December 12, 2023
TDOT 127 North Utility Relocation Section 3	The Engineer has begun the preliminary design and the City has received the signed contract with TDOT.	Bid Letting December 12, 2023
Northwest Connector Phase 3	The TDOT Utility contractor will be starting the sewer installation on Genesis Road the week of November 8th.	Total Completion Date July 21, 2023 Finish from Genesis To Stout
Northwest Connector Phase 2	All appraisals work has been completed and the City is in the process of acquiring property.	May 31, 2022 Bid Letting 2023
Downtown Sidewalks	The grant has been extended. The City is in the process of acquiring the easements. The City has	
	applied for a Multimodal Access Grant for the lighting.	
Old Lantana Road, County Seat and Southbend Waterline Replacement	The City has reviewed the plans and the Engineer is revising the plans. A construction start date will be established once the easements are acquired.	
Bridges for Trails at Meadow Park	The Street Department has cut the concrete abutments for the gas line installation. Once the gas line is installed the City will bid the steel bridge.	
Quail Hollow Court  Main Street and Lantana Traffic	The Exhibit "A" document required for the sale of the property will be updated when the Airport Layout Plan is updated during this year.  This project is ready to be bid and we are waiting to coordinate this project with the downtown sidewalk	
Signal Replacement	project.	
Fourth Street and West Avenue Traffic Signal Replacement	The Engineer is addressing the comments from the TDOT review. A utility coordination meeting is forthcoming. This project has low priorities because the City will not have STP funds to fund construction for three to five years.	
Meadow Park Water Filtration Plant Sewer Project	The Engineer has created the exhibits for the easements. The City is in the process of acquiring the easements.	Schedule will be forthcoming
Raw Water Study (Meadow Park Lake Expansion)	An on site stream determination review is scheduled with TDEC on November 12th.	
Airport Obstruction Removal	The contract with TDOT for the Environmental review is on the agenda for approval.	
Catoosa 127 North Water Tank	The tank is complete. Installing the fence is all that remains. The TDOT contractor will install the piping to the tank.	
Underwood Street Sidewalk	Acquisition documents have been turned over to the City Attorney so that City Staff can negotiate the acquisitions.	
Tulip Drive Sewer Installation	The plans are complete and the City is awaiting the payment of the fees.	
Airport ALP	The lidar survey has been flown and the data is being processed. The City has received a draft copy of	
Meadow Park Water Filtration Master	the Exhibit A (Airport property and funding map).  All piping has been installed. The contractor lacks testing, earthwork, electrical and cleanup. The	Contract
Meters	grounding rings for one of the meters were not provided and the contractor had to wait on this for approximately six weeks.	Completion August 28, 2021
Industrial Blvd and Highway 127 Intersection Waterline Rehab	Once a funding source is identified, this project is ready to bid and advertise.	
Deer Creek Sewer	HOA of Deer Creek has renewed their sewer permit and they are discussing option for connecting to the City Sewer system.	
Tansi Sewer	This project is complete and will be removed from this list.	
TDOT SR 1 Highway 70 (Sparta Highway) Utility Relocation	The Engineer is developing the utility relocation plan.	Bid Letting December 10, 2021
TDOT SR 24 Highway 70 North Utility Relocation	The Engineer is developing the utility relocation plan. TDOT is working out clearance issues with TVA lines and this project's timeline will grow.	Bid Letting August 19, 2021
	All upgrades have been completed. Capping the line to the tank is all that remains in order to disconnect the tank and the pump. CoLinx has been paid the full approved amount.	
2021 CDBG	The Contractor has completed all designated work shown on the plans.	
•	The tank is back in service and the close-out change order should be on the December agenda.	_
Patch) Repainting Meadow Park Dock Repair	The Contractor has completed all work on the dock and has given the City a quote to repair the	
Little Obed Pedestrian Bridge	breakwater.  The City did not receive any qualifications for the Engineering of this project. Funds for this project will be coming from a three star grant awarded to the County.	
	be coming from a three star grant awarded to the County.	
Private Developments		
The Gardens Phase 8 Plat 3	The Final Plat has been approved by the Planning Commission. All utilities have been approved.  Paving, base stone and curbing are remaining items to be completed.	
The Gardens Phase 8 Plat 4	The Final Plat has been approved by the Planning Commission. All utilities have been approved. Work has not started on the road.	
Collins Place Subdivision Phase 1	The Preliminary Plat has been approved by the Planning Commission. The sewer installation is remaining.	
Meadow Creek Subdivision	The Preliminary Plat has been approved by the Planning Commission. The water plans have been approved by the City and TDEC.	
First Street Estate Subdivision	The Preliminary Plat has been approved by the Planning Commission. The sewer plans have been approved by TDEC.	
Sky View Meadow Subdivision Phase 2	The City has reviewed utility drawings and sent comments to the Engineer.	

#### Airport Committee Meeting Report from FBO: November 1, 2021

September Fuel Flow: 8735 gallons Avgas: 2929 gallons

Jet A: 5806 gallons

October Fuel Flow: 9164 gallons Avgas: 3655 gallons Jet A: 5509 gallons

Last October Fuel Flow: 4835 gallons Avgas: 2610 gallons Jet A: 2225 gallons

Fuel sales were good in October up 5% from September. The numbers were up year over year by 90%. We continue to see good growth in transit fuel. We had a lot of good flying weather in the month of October reflecting in good Avgas sales.

We flew 92 hours on the flight training aircraft in Crossville in October, which was down from 104 hours in September. We set a record for flight training hours system wide at 304 hours. Demand for flight training continues to be strong as the airline industry is hiring pilots again. We get good leads from the Fly Crossville website as well as our website, plus walk ins from our street signs.

We are continuing to work with the Cumberland County School System and hope to have a contract approved and signed by the School Board this month. We have agreed on all contract terms and the lawyer for the school system has sent the contract to the board for approval. Realistically the flying will start in January 2022, and the simulator that will be at the airport should be in place about the same time. I expect a slow start with winter weather but next year should pick up momentum.

Our maintenance shop continues to run at capacity. We have hired an additional mechanic who will start this week. This puts our shop at four maintenance technicians plus Greg, and this will give him more time to manage the maintenance business and the airport operations.

# CITY OF CROSSVILLE BONDS and NOTES

(SCHEDULES ATTACHED)

6 Months interest in December and May	
Principal payment in May	

GENERAL	ayment in May . FUND	PAY <u>OUT</u>	INT <u>RATE</u>	10/31/2021 LOAN <u>BALANCE</u>	PRINCIPAL <u>PAYMENT</u>	INTEREST PAYMENT	10/31/2021 LOAN <u>BALANCE</u>
20	i-911 020 Series A1 Bonds 020 Series B Bonds 020 Series A2 Bonds	2024 2037 2028 2037	Variable 4.00% 4.27% 3.00%	\$ 1,915,000	\$ 61,000 \$ 100,000 \$ 270,000 \$ 70,000	\$ 5,800 \$ 50,727 \$ 12,046 \$ 15,112	\$ 3,965,000 \$ 1,915,000
I	OTAL (GENERAL FUND)			\$ - \$ 7,238,000	\$ - \$ 501,000	\$ - \$ 83,685	\$ - \$ 7,238,000
Water & Sewer Fund							
2	020 Series C Bonds Catoosa's Share	2050	4.00%	\$ 29,360,000 \$ (5,715,236) \$ 23,644,764	\$ 545,000 \$ (106,090) \$ 438,910	\$ 703,766 \$ (136,995) \$ 566,771	\$ 29,360,000 ) \$ (5,715,236) \$ 23,644,764
2	020 Series D Bonds	2027	4.19%		\$ 200,000	\$ 12,140	
			:	\$24,674,764	\$ 638,910	\$ 578,911	\$ 24,674,764
CATOOSA							
	020 Series C Bonds RUD Plateau tank	2050	4.00%	\$ 5,715,236 \$ 873,173 \$ 6,588,409	\$ 106,090 \$ 15,544 \$ 121,634	\$ 136,995 \$ 15,428 \$ 152,423	\$ 5,715,236 \$ 873,173 \$ 6,588,409
<u>T</u>	OTALS (WATER & SEWER FUND)		•	\$31,263,173	\$ 760,544	\$ 731,334	\$ 31,263,173
						TOTAL	¢ 20 501 172

<u>TOTAL</u> \$ 38,501,173

Water/Sewer Fund				Money	Money	То Ве
Catoosa water tank - Hwy.	Grant	Local	Total	Spent	Received	Received
127N	\$160,500.00	\$1,309,500.00	\$1,470,000.00	\$1,259,262.25	\$1,050,500.00	\$419,500
Sewer Rehab	\$525,060.00					
	, , , , , , , ,	, 55, 55	, , , , , , , , ,	, , , , , ,	, ,,,,,,,,,,,,,,,,,,,,,,,,,,,,,,,,,,,,,	, , , , ,
General Fund						
	Grant	Local	Total	Money	Money	То Ве
				Spent	Received	Received
Bulletproof vests	\$36,781.44			\$63,932.12	\$36,793.78	
Alcohol Saturation-2019	\$25,000.00	•	• •			
Drug Task Force Overtime	\$18,000.00	·	. ,			
Airport Maintenance 21-22	\$15,000.00	•	' '	• •	·	\$2,219.46
Airport Layout Plan	\$190,000.00	\$10,000.00	\$200,000.00	\$28,492.59	\$ 19,601.36	
Downtown Sidewalks/Lights	\$1,299,651.36	\$324,912.84	\$1,624,564.20			
Northwest Connector 3	\$1,006,137.00	\$251,534.00	\$1,257,671.00	\$ 1,202,600.21	\$ 960,839.12	
Northwest Connector 2	\$458,648.00	\$114,662.00	\$573,310.00	\$48,240.00	\$29,880.00	\$18,360.00
Three Star 19-20	\$40,000.00				• •	
COVID-19	\$284,980.00	•			• •	
CARES Act (Airport)	\$30,000.00	\$0.00	\$30,000.00	\$30,000.00	\$30,000.00	
COVID-19/TN Cares Act	\$173,810.00	\$0.00	\$173,810.00	\$176,860.75	\$173,310.00	

\$750,176.46